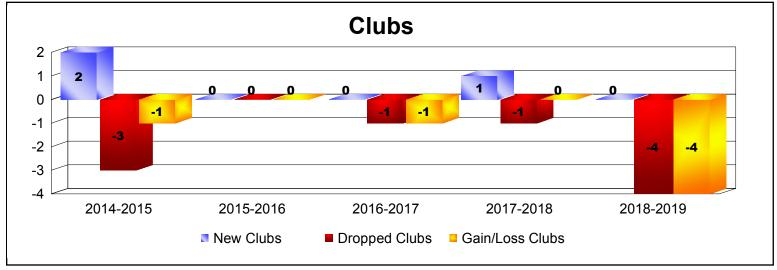
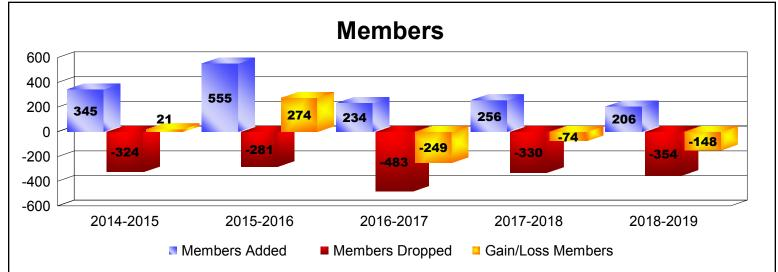
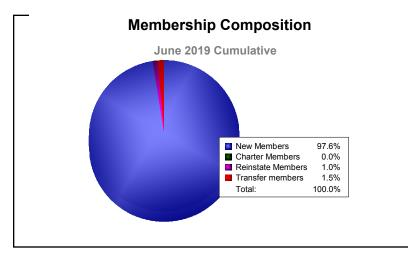
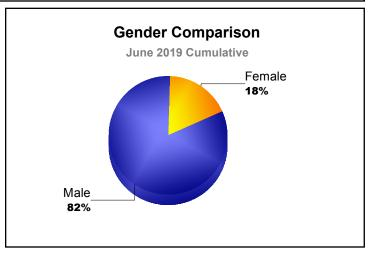
District 336 B As of June 2019 Cumulative

Year	New Clubs	Dropped Clubs	Gain/ Loss Clubs	New Members	Charter Members	Reinstate Members	Transfer Members	Total Member Added	Total Members Dropped	Gain/ Loss Members
2014-2015	2	-3	-1	290	47	3	5	345	-324	21
2015-2016	0	0	0	549	0	0	6	555	-281	274
2016-2017	0	-1	-1	227	0	3	4	234	-483	-249
2017-2018	1	-1	0	207	44	2	3	256	-330	-74
2018-2019	0	-4	-4	201	0	2	3	206	-354	-148
Average	1	-2	-1	295	18	2	4	319	-354	-35









MBR0065 Page 1 of 1 10/3/2019 3:09:10PM